MAGYAR TELEKOM GROUP Q2 2021 RESULTS PRESENTATION

August 10, 2021

LIFE IS FOR SHARING.

DISCLAIMER

This investor presentation contains forward-looking statements. Statements that are not historical facts, including statements about our beliefs and expectations, are forward-looking statements. These statements are based on current plans, estimates and projections, and therefore should not have undue reliance placed upon them. Forward-looking statements speak only as of the date they are made, and we undertake no obligation to update publicly any of them in light of new information or future events.

Forward-looking statements involve inherent risks and uncertainties. We caution you that a number of important factors could cause actual results to differ materially from those contained in any forward-looking statement. Such factors are described in, among other things, our Annual Reports for the year ended December 31, 2020 available on our website at http://www.telekom.hu.

In addition to figures prepared in accordance with IFRS, Magyar Telekom also presents non-GAAP financial performance measures, including, among others, EBITDA, EBITDA AL, EBITDA margin, and net debt. These non-GAAP measures should be considered in addition to, but not as a substitute for, the information prepared in accordance with IFRS. Non-GAAP financial performance measures are not subject to IFRS or any other generally accepted accounting principles. Other companies may define these terms in different ways. For further information relevant to the interpretation of these terms, please refer to the chapter "Financial and operational data set", which is posted on Magyar Telekom's Investor Relations webpage at www.telekom.hu/investor_relations.

REVENUE AND EBITDA AL IN H1 2021 SIGNIFICANTLY AHEAD OF ORIGINAL TARGETS

	H1 2020 results	H1 2021 results (YoY change)	Original 2021 annual targets (vs 2020)	2021 delivery status
REVENUE	HUF 316.5 bn	HUF 328.4 bn +3.8%	Grow 1-2%	\bigotimes
EBITDA AL	HUF 91.0 bn	HUF 97.4 bn +7.0%	Grow 1-2%	\bigcirc
CAPEX AL ¹	HUF 48.5 bn	HUF 43.2 bn -11.0%	Broadly stable	Θ
FCF ¹	HUF 3.4 bn	HUF 10.3 bn +202%	Broadly stable / slight increase	\bigcirc

(1) Excluding spectrum license fees

H1 2021 OPERATIONAL DELIVERY UNDERPINS STRONG FINANCIAL RESULTS

Network

- Fixed network rollout: coverage expanded to 2.75m gigabit capable access points
- RAN network modernization continues



63.5% gigabit capable network



680+ base stations

modernized (RAN programme)

0.

LIFE IS FOR SHARING.

Customers

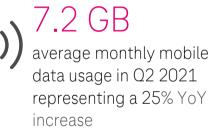
- Highest ever mobile data traffic recorded on our network
- Strong monetization of fixed network development

Resilience

 Agile transformation in progress for over two years, organizational roll-out continues

Sustainability

2016-2020 sustainability strategy results: significant achievements in digital sustainability, climate protection, equal opportunity and diversity measures



~90%

Magyar Telekom remains a constituent of the FTSE4Good Index Series following a recent index review FTSE4Good with a 99 percentile rank in telecommunications

Employees in Budapest HQ working under agile framework

23% Broadband retail customers connected through Gigabit speed packages

REVENUE GROWTH DRIVING POSITIVE MOMENTUM IN EBITDA AL IN Q2 2021

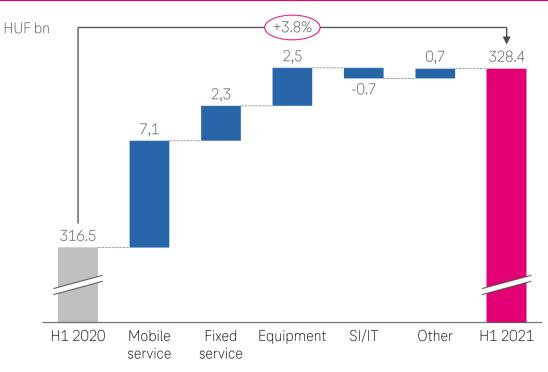


BROAD-BASED REVENUE EXPANSION IN Q2 AND H1 2021

Revenue, Q2 2021 vs Q2 2020 HUF bn 166.1 0,7 2,5 -0.4 1,4 4,8 157.2 Q2 2020 Mobile SI/IT Other Q2 2021 Fixed Equipment service service

- Growth in mobile service revenues mostly supported by strong data contribution
- Fixed service growth predominantly driven by broadband and TV services
- Equipment sales uplift supported by higher mobile handset sales

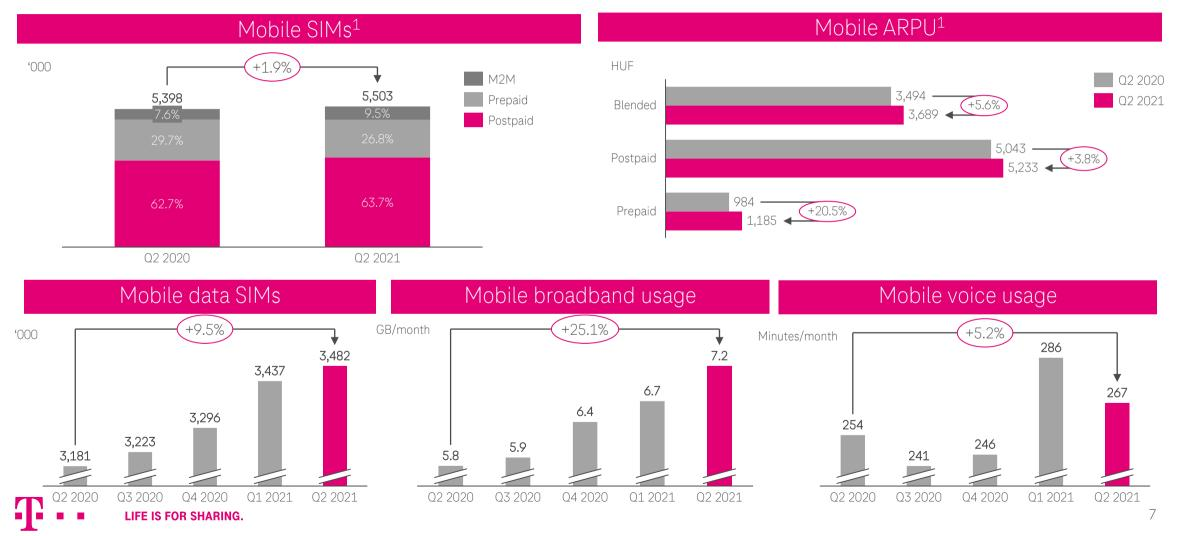
Revenue, H1 2021 vs H1 2020



- Similar drivers impacted H1 2021 as Q2 2021
- Fixed services contribution unfavorably impacted by mandatory broadband allowance introduced for students and teachers in Hungary

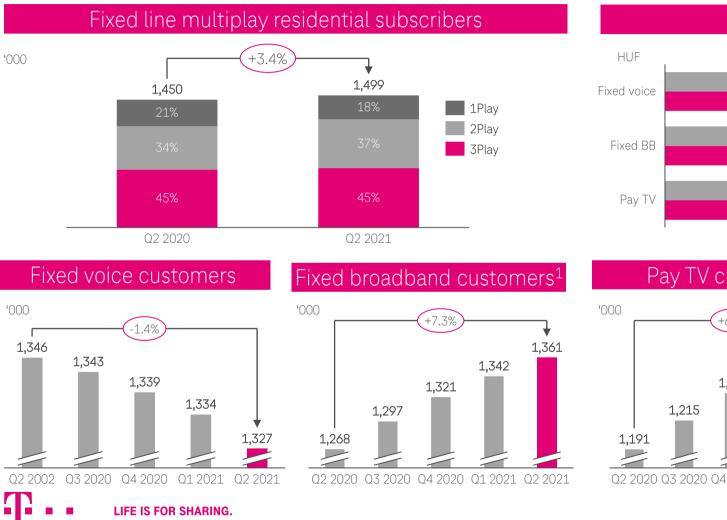
LIFE IS FOR SHARING.

REVENUE GROWTH IN HUNGARY DRIVEN BY RISING ARPU ON THE BACK OF STRONG DATA USAGE AND MOBILE SIM GROWTH

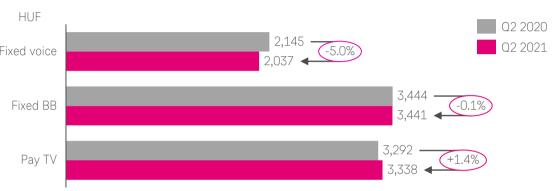


(1) Q2 2020 values changed due to re-presentation

FIXED LINE PERFORMANCE SUPPORTED BY GROWING CUSTOMER **BASE; BB ARPU TEMPORARILYUNDER PRESSURE IN HUNGARY**



Fixed Voice, BB¹ and TV ARPU



Pay TV customers



Fixed voice usage

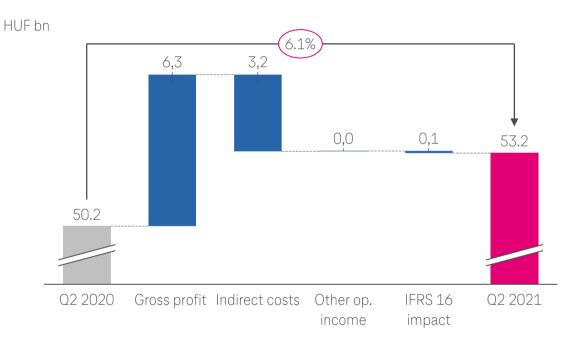


(1) Q2 2020 values changed due to re-presentation

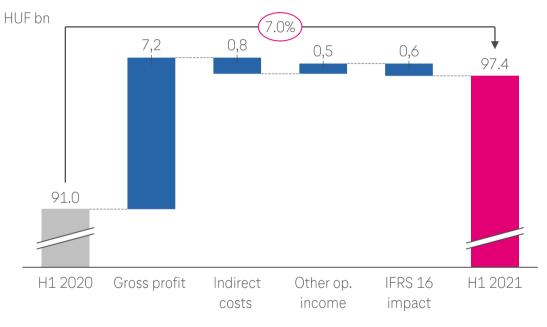
TOP LINE DRIVEN EBITDA AL EXPANSION

EBITDA AL, Q2 2021 vs Q2 2020

EBITDA AL, H1 2021 vs H1 2020



- Increase in gross profit largely due to marked improvement in B2C, in line with stronger mobile and fixed contribution
- Increase in indirect costs mainly attributable to rising employee related expenses



• Gross profit improvement drives 7% EBITDA AL growth in H1 2021

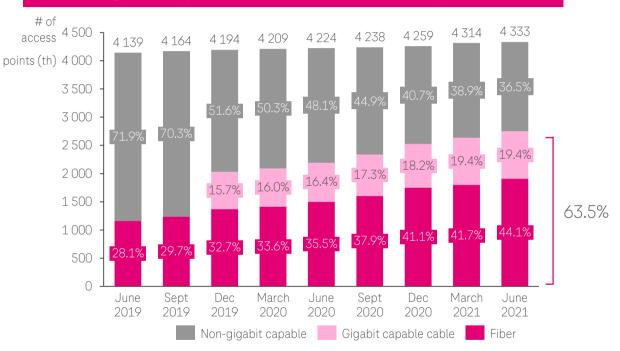
NETWORK DEVELOPMENT CONTINUES AT PACE COVERING 2.75 MILLION ACCESS POINTS WITH GIGABIT CAPABLE NETWORK

CAPEX AL, H1 2021 vs H1 2020 83.1 126.3 HUF bn -11.0% 48,5 4,2 0,3 1,8 43.2 3,3 H1 2021 Spectrum H1 2021 H1 2020 Fixed Mobile Other N-Mac. (ex. network network (with (ex. licence spectrum) spectrum spectrum)

- Lower capitalized content fees in North-Macedonia and lower spending in fixed network capacity expansion in Hungary
- Non-cash discounted spectrum license fees related to 900 / 1800 MHz auction to generate cash outflows from Q1 2022
 - LIFE IS FOR SHARING

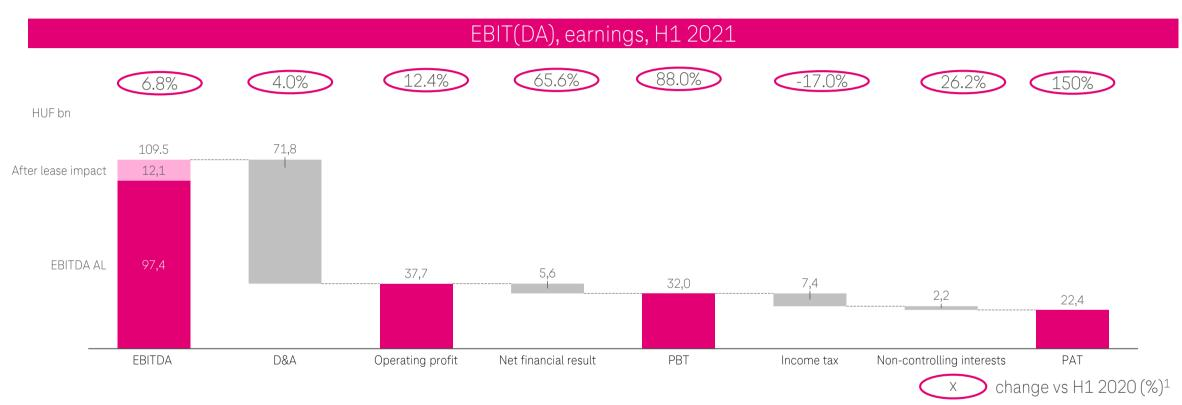
CAPEX figure incl. in the guidance

Gigabit capable fixed network development



 Gigabit access coverage reached 2.75m access points as of June 2021

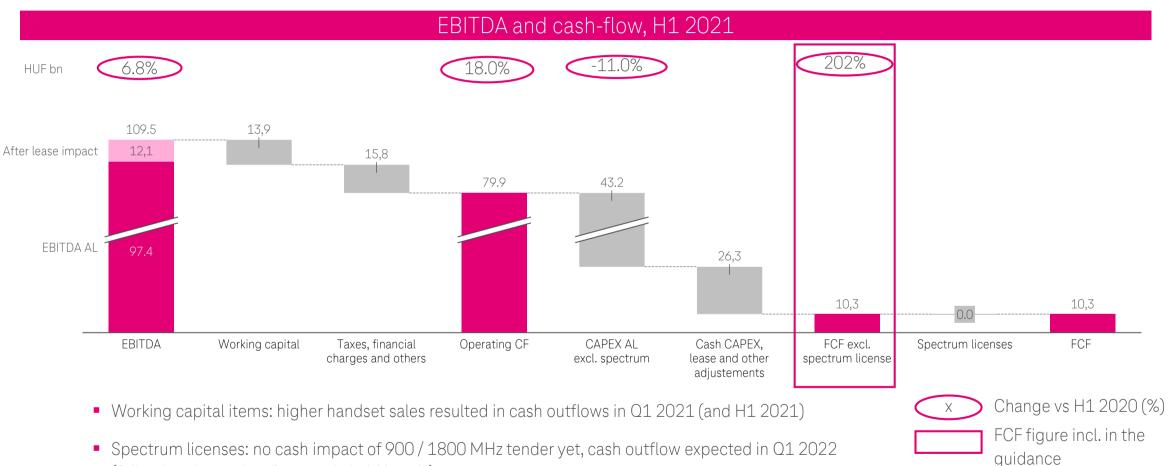
NET PROFIT IMPROVEMENT OF HUF 13.5BN DRIVEN BY LOWER NET FINANCING COSTS AND IMPROVING EBITDA



- D&A up by 4.0% vs H1 2020 mainly driven by capitalized spectrum in Q2 2020
- Net financial losses amounted to HUF 5.6bn in H1 2021 representing a HUF 10.8bn improvement versus the base period with overall more favorable FX effect in H1 2021
- LIFE IS FOR SHARING.

(1) Positive change represents a decrease in case of D&A, financial results and income tax

HUF 10.3BN FCF GENERATION IN H1 2021 LARGELY IN LINE WITH EBITDA TREND



(following the expiry of currently held bands)

REVENUE AND EBITDA AL GROWTH TARGETS UPGRADED FOR 2021, WHILE VOLATILE MACRO ENVIRONMENT MAY STILL AFFECT H2 2021

	2020 results	Upgraded 2021 guidance (vs 2020)	
REVENUE	HUF 673.0bn	Grow around 3%	# upgraded
EBITDA (AL)	HUF 202.6bn	Grow at least 3%	# upgraueu
CAPEX AL ¹	HUF 106.0bn	Broadly stable	
FCF ¹	HUF 69.5bn	Broadly stable / slight increase	



STRONG START TO 2021 PROVIDES FURTHER UPSIDE POTENTIAL TO 2021-24 OUTLOOK

	2020 results	2021-24 outlook (vs 2020) ²	
REVENUE	HUF 673.0bn	Increase potential of ~1% with further upside	
EBITDA (AL)	HUF 202.6bn	Increase potential of ~1% with further upside	# upgraded
FCF ¹	HUF 69.5bn	Increase potential of 1%-2%	
Total shareholder remuneration	25 HUF per share (dividend + buy back) ³	To grow in line with FCF and net income	

(1) Excluding spectrum license fees

(2) Changes in % terms represent CAGR values

(3) Total shareholder remuneration (dividend + share buyback) after FY 2020

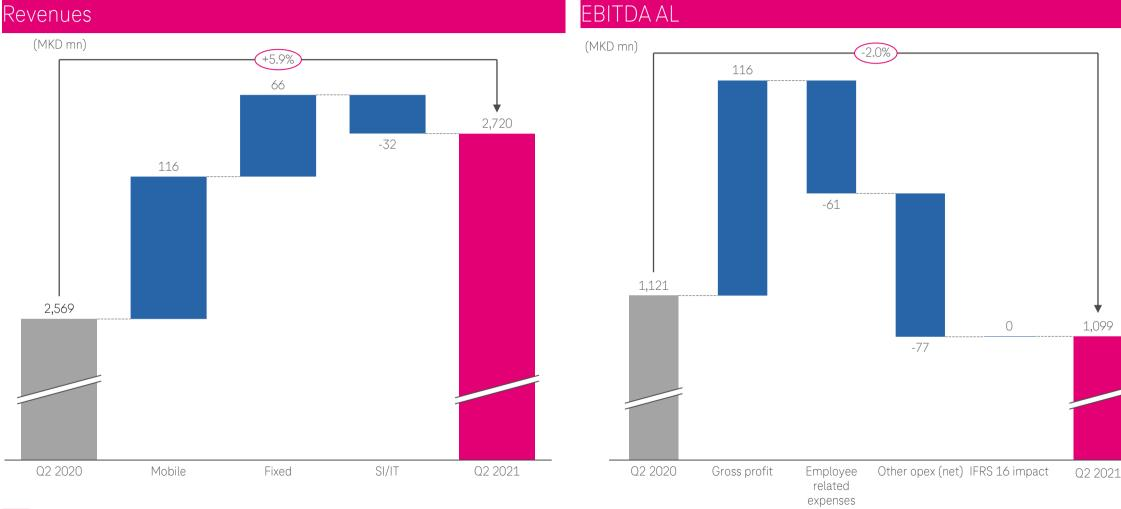
For further questions please contact the IR department:

Zoltán Pandi

Head of Investor Relations Phone: +36 1 481-7676 e-mail: pandi.zoltan@telekom.hu Rita Walfisch

Investor Relations Manager Phone: +36 1 457-6084 e-mail: walfisch.rita@telekom.hu

NORTH MACEDONIA: Q2 2021 HIGHLIGHTS



1,099